

2023

Infrastructure Fund Scoring Document

Contents

ntroduction	
coring Methodology	
eadership	
olicies	
argets	
eporting	
isk Management	
takeholder Engagement	

Disclaimer: 2023 GRESB Infrastructure Assessments

This document was prepared in response to industry feedback and discloses the detailed scoring methodology for all indicators of the 2023 Infrastructure Fund Assessment. The Scoring Document is shared for information purposes in an effort to increase transparency around the Assessment, Methodology and Scoring processes. GRESB reserves the right to make edits to this document during the scoring and analysis period preceding the 2023 results launch.

Introduction

This document outlines the scoring methodology of the 2023 Infrastructure Fund Assessment. It is shared for information purposes, to provide transparency on the Assessment, Methodology and Scoring processes.

How to read this document

This document provides a breakdown of how each indicator is scored in the 2023 GRESB Infrastructure Fund Assessment. We recommend reading it in conjunction with the <u>Reference Guide</u>, which includes the reporting requirements and validation details for indicators.

Please note the following:

- The overall scoring weight for each indicator is shown by the number of points at the bottom of each indicator.
- The breakdown of the scoring within each indicator is shown by the numbers and brackets in red (and blue) on the left side of each scored indicator.
- Values on the far left represent the fraction of the total indicator score apportioned to the respective indicator element. These values sum to one for each indicator.
- The square brackets "[" show a grouping of sub-elements within an indicator. The values within the square brackets represent the fraction of the element that is allocated to each sub-element.
- The Symbol "x" (outside or inside brackets) indicates use of a multiplier. A multiplier can take a value between zero and one and is multiplied by other fractional scores within the indicator or by the overall indicator. The details of the multiplier function are provided in the text at the bottom of each indicator.
- Blue brackets represent a 'Diminishing Increase in Scoring' approach being applied. This scoring methodology is described further below.
- The text below the indicator explains further how the scoring works.

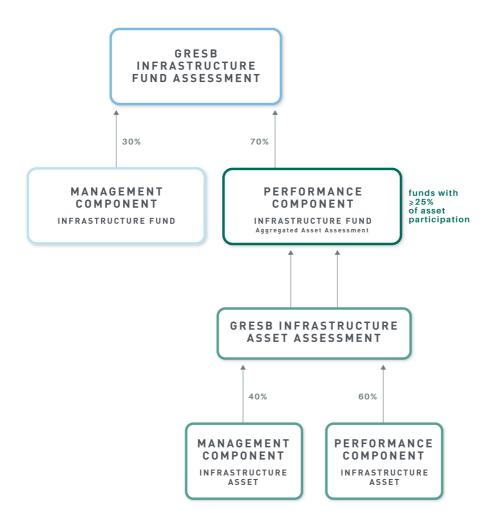
Scoring Methodology

Following data validation, scoring is completed by an automatic system.

GRESB Score

The sum of the scores for all indicators adds up to a maximum of 100 points, therefore the overall GRESB Score - Infrastructure Fund is an absolute measure of ESG management and performance expressed as a percentage.

GRESB Score = Management Score + Performance Score



Management Score - Infrastructure Fund:

All participants that submit the Fund Assessment receive this score. The Component comprises 17 indicators and is scored out of 30.

Performance Score - Infrastructure Fund:

In order to receive a Performance Score - Infrastructure Fund, then at least 25% weight of underlying assets (based on equity invested), need to participate in the GRESB Asset Assessment. Once this threshold is met (and the assets have confirmed links and submitted assessments), then the entity

receives a Performance Score - Infrastructure Fund. This score is a weighted average of the GRESB Score - Infrastructure Asset of all assets listed in the Summary of Entity Assets indicator (RC6), and is scored out of 70. If less than 25% of assets participate in the GRESB Asset Assessment, the fund will only receive a Management Score - Infrastructure Fund. Non-reporting assets, or assets without a 'Confirmed' connection status, will receive a GRESB Score - Infrastructure Asset of zero for the purposes of calculating the Performance Score - Infrastructure Fund. The weights reported in the table should be equity based; so that the weight of an asset reported in the table, represents the equity invested in the asset divided by the total equity invested in all assets in the fund. Funds are entitled to exclude specific assets from contributing to the Performance Score - Infrastructure Fund if there is a valid reason (e.g. greenfield asset, operational - less than six months, recently purchased - purchased and owned for less than six months, or recently sold - sold prior to July 1st, 2023.

GRESB Rating

The GRESB Rating is an overall relative measure of ESG management and performance of the asset. The calculation of the GRESB Rating is based on the GRESB Score and its quintile position relative to the GRESB universe, with annual calibration of the model. If the participant is placed in the top quintile, it will have a GRESB 5-star rating; if it ranks in the bottom quintile, it will have a GRESB 1-star rating, etc.

Scoring Weightings:

The Management component is made up of 6 Aspects and 23 indicators with the exclusion of Entity & Reporting Characteristics. The below weights apply for 2023

		Indic	cator Sco	oring		
Components	Aspects	Indicator	Code	Classification for Aggregates	Maximum Score	%
		Reporting entity	EC1			
	Entity	Nature of ownership	EC2			
ng S	Characteristics	Entity commencement date	EC3			
Entity & Reporting Characteristics		Reporting year	EC4			
tep eris		Reporting currency	RC1			
& F act		Economic size	RC2			
ity	Reporting	Sector & geography	RC3			
를 다	Characteristics	Nature of entity's business	RC4			
_		Description of the fund	RC5			
		Portfolio of entity assets	RC6			
		ESG leadership commitments	LE1	TOTAL, GOV	1.10	1.1%
		Responsible Investment Strategy	LE2		1.50	1.5%
		Individual responsible for ESG, climate-				
	Leadership	related and/or DEI objectives	LE3	TOTAL, GOV	1.10	1.1%
		ESG, climate-related and/or DEI senior				
		decision maker	LE4	TOTAL, GOV	1.50	1.5%
		Personnel ESG performance targets	LE5	TOTAL, GOV	1.50	1.5%
		Policies on environmental issues	PO1	TOTAL, ENV	1.00	1.0%
	Policies	Policies on social issues	P02	TOTAL, SOC	1.00	1.0%
	. 6.10.00	Policies on governance issues	P03	TOTAL, GOV	1.00	1.0%
	Targets	Targets	T1	UNSCORED	0.00	0.0%
		ESG reporting	RP1	TOTAL, GOV	3.00	3.0%
ent	Reporting	ESG incident monitoring	RP2.1	TOTAL, GOV	1.50	1.5%
ŭ.		ESG incident occurences	RP2.2	UNSCORED	0.00	0.0%
age		ESG due diligence for new acquisitions	RM1.1	TOTAL, GOV	4.90	4.9%
Management		ESG risks and opportunities in investment monitoring processes/asset management	RM1.2	TOTAL, ENV	4.90	4.9%
	Risk Management	Resilience of strategy to climate-related risks	RM2	UNSCORED	0.00	0.0%
		Transition risk identification	RM3.1	TOTAL, GOV	0.50	0.5%
		Transition risk impact assessment	RM3.2	TOTAL, GOV	0.50	0.5%
		Physical risk identification	RM3.3	TOTAL, GOV	0.50	0.5%
		Physcial risk impact assessment	RM3.4	TOTAL, GOV	0.50	0.5%
		Employee engagement program	SE1	TOTAL, SOC	1.00	1.0%
	Stakeholder	Employee training	SE2	TOTAL, SOC	1.00	1.0%
	Engagement	Employee satisfaction monitoring	SE3.1	TOTAL, SOC	1.00	1.0%
		Diversity, Equity and Inclusion (DEI)	SE3.2	TOTAL, SOC	1.00	1.0%
Performance	From underlying Ass	et Assessments			70.00	70%

Indicator Scoring:

There are five scoring models used within indicators:

- One Section indicator consisting of only Section 1 (Elements)
- One Section indicator consisting of only Section 2 (Evidence) where the evidence provided is not validated and is for reporting purposes only.

- Two Section indicator (Evidence validated) consisting of both Section 1 (Elements) & 2 (Evidence).
- Two Section indicator (Evidence not validated) consisting of both Section 1 (Elements) & 2 (Evidence) where the evidence provided is not validated and is for reporting purposes only.
- Not scored

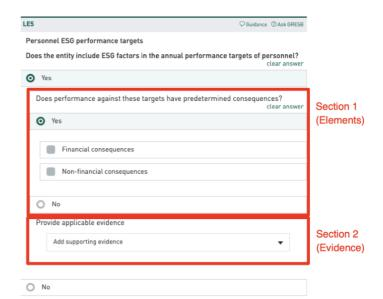
The overall outcome of these models is to generate a fractional score (i.e. between zero and one) which is then multiplied by the indicator weighting (maximum score) to generate the score for the indicator.

Section One (Elements)

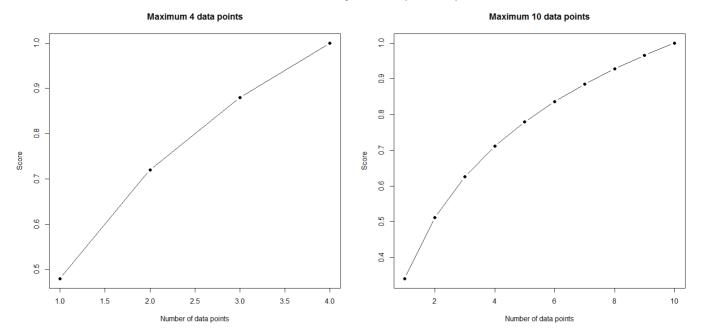
Every scored indicator begins with this section which can receive a fractional score (i.e. between zero and one), determined by selections made in checkboxes and radio buttons, and answers provided in open text boxes. Based upon these inputs, fractional scores are calculated using either an aggregated points or a diminishing increase in scoring methodology.

Aggregated scoring: For indicators where one or more answers can be selected, fractional scores are awarded cumulatively for each individual selected answer and then aggregated to calculate a final fractional score for the section. In some cases, each checkbox answer may be equally weighted and in others, each checkbox answer may be assigned a higher or lower fractional score each, to reflect best practice responses. For many indicators, the final fractional score is capped at a maximum, which means that it is not necessary to select all checkbox answers in order to receive full points.

Diminishing increase in scoring: The idea behind this concept is that the fractional score achieved for each additional data point provided decreases as the number of



provided data points increases. This means that the fractional score achieved for the first data point will be higher than the fractional score achieved for the second, which again will be higher than for the third, and so on.



If an indicator is a One Section indicator, the score calculated in this section will also be its final score.

Section 2 (Evidence)

Some indicators include an evidence section to verify information provided in section 1 (Elements). In these cases, the fractional score for the evidence section acts as a multiplier to the Section 1 fractional score. Mandatory evidence receives a multiplier of zero (0) for no evidence or not-accepted evidence, 0.5 for providing partially accepted evidence and 1 for providing fully accepted evidence. To clarify, the indicator will receive no points unless the hyperlink and/or uploaded document is considered valid (i.e. partially and/or fully accepted).

The final indicator score is then calculated as:

Indicator score = (Section 1 fractional score) X (Section 2 multiplier) X Indicator weighting

Example of indicator level scoring:

Example: LE5 indicator

LE5 Personnel ESG performance targets

Does the entity include ESG factors in the annual performance targets of personnel?

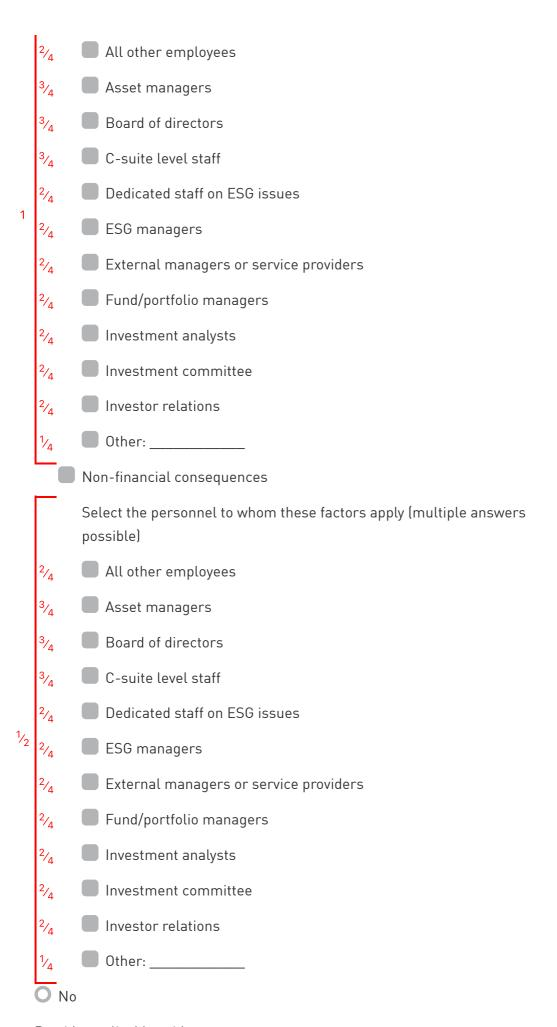
O Yes

Does performance against these targets have predetermined consequences?

Yes

Financial consequences

Select the personnel to whom these factors apply (multiple answers possible)



Provide applicable evidence

UPLOAD or URL
Indicate where in the evidence the relevant information can be found
O No
Provide additional context for the answer provided (not validated, for reporting
purposes only)

FUND6

1.65 points, G

This indicator is split into three sections represented by two fractions and an "x" in the far-left column. The first section addresses the predetermined financial consequences of performance targets and the employee group(s) to which they apply, and the second section covers the non-financial consequences. The final section allows for scoring of evidence. The far-left column tells us that the score for the indicator is calculated as follows; (where the section and evidence scores are all fractions between 0 and 1):

Indicator score = (Employee groups with financial consequences fractional score X 1) + (employee groups with non-financial consequences X 1/2) X evidence score X 1.65 points

- Each checkbox selected is awarded the fraction score displayed next to it.
- The different fractions are summed up and then multiplied by the fractional score assigned to the type of consequence.
- The aggregated fractional score can never be higher than 1.
- This aggregate value is then multiplied by the evidence score.

Evidence: The evidence is manually validated and assigned a multiplier, according to the table below. The evidence must support the validation requirements. If any requirements are not met, the evidence may be partially accepted or not accepted depending on the level of alignment with the requirements.

Validation status	Score
Accepted	2/2
Partially accepted	1/2
Not accepted/not provided	0

If the respondent achieved the maximum fractional score for the second section, with partially accepted evidence (resulting in a multiplier of 0.5), the score would be:

$$(0 + 1/2) \times 0.5 \times 1.65 \text{ points} = 0.41 \text{ points}$$

If the respondent achieved maximum fractional score for the first section, with fully accepted evidence (resulting in a multiplier of 1), the score would be:

$$(1+0/2) \times 1 \times 1.65 \text{ points} = 1.65 \text{ points}$$

🙎 Leadership

This aspect consists of 5 indicators (22% of the Management Component - Infrastructure Fund)

Leadership 2022 Indicator

LE1 ESG leadership commitments

Has the entity made a public commitment to ESG standards or principles?

	princ	iples?			
0	O Yes				
	G e	neral ESG commitments (multiple answers possible)			
		Commitments that are publicly evidenced and oblige the organization to take action (multiple answers possible).			
	1	Equator Principles			
	1	PRI			
	1	UN Global Compact			
4/5	1	Other:			
		Commitments that are publicly evidenced and do not oblige the organization to take action (multiple answers possible).			
	1/2	UN Environment Programme Finance Initiative			
	1/2	Support the goals			
	1/2	Other:			
	For	rmal environmental issue-specific commitments (multiple answers possible)			
		Commitments that are publicly evidenced and oblige the organization to take action (multiple answers possible).			
	1	Business for nature			
	1	Climate Action in Financial Institutions Initiative			
	1	Climate Action 100+			
	1	Climate League 2030			
	1	EV100			

	1	Finance for Biodiversity
	1	Global Launch of Partnership for Carbon Accounting Financials (PCAF)
	1	■ IFC Operating Principles for Impact Management
	1	■ IIGCC Paris Aligned Investment Initiative
² / ₅	1	Montreal Pledge
⁷ 5	1	Partnership for Carbon Accounting Financials
	1	Powering Past Coal Alliance (PPCA)
	1	RE 100
	1	Science Based Targets Initiative
	1	UN Global Compact Our Only Future
	1	Other:
		Commitments that are publicly evidenced and do not oblige the organization to take action (multiple answers possible).
	1/2	Coalition for Climate Resilient Investment (CCRI)
	1/2	Global Investor Coalition on Climate Change (including AIGCC, Ceres, IGCC, IIGCC)
	1/2	Task Force on Climate-related Financial Disclosures
	1/2	Other:
	F oi	rmal social issue-specific commitments (multiple answers possible)
		Commitments that are publicly evidenced and oblige the organization to take action (multiple answers possible).
	1	40:40 Vision
	1	Other:
2/5		Commitments that are publicly evidenced and do not oblige the organization to take action (multiple answers possible).
	1/2	World Business Council for Sustainable Development's Call to Action
	1/2	30% Club
	1/2	Other:
	Foi	rmal governance issue-specific commitments (multiple answers possible)
		Commitments that are publicly evidenced and oblige the organization to take action (multiple answers possible).

² / ₅	1	List commitment(s):
,5		Commitments that are publicly evidenced and do not oblige the organization to take action (multiple answers possible).
	1/2	List commitment(s):
	Prov	vide applicable evidence
	UP	LOAD or URL
×	Indi	cate where in the evidence the relevant information can be found
		Net Zero Commitments (multiple answers possible)
	1	Net Zero Asset Managers initiative: Net Zero Asset Managers Commitment
	1 (PAII Net Zero Asset Owner Commitment
	1 (Science Based Targets initiative: Net Zero Standard commitment
	1	The Climate Pledge
	1 (Transform to Net Zero
1,	1 (UN-convened Net-Zero Asset Owner Alliance
1/ ₅	1 (UNFCCC Climate Neutral Now Pledge
	1 (WorldGBC Net Zero Carbon Buildings Commitment
	1 (Other:
		Provide applicable evidence
		UPLOAD or URL
	X 	Indicate where in the evidence the relevant information can be found
0	No	
		additional context for the answer provided (not validated, for reporting es only)

1.1 points, G

This indicator is scored as a two section indicator. Section 1 covers the checklist, i.e. the elements the entity has selected, and section 2 covers the evidence provided.

Section 1: Fractional points are awarded to each commitment and then aggregated to calculate the final fractional score. It is not necessary to select all checkboxes in order to obtain the maximum score for this indicator.

Section 2: 'Evidence' is mandatory for this indicator. The validation status of the evidence (also see: 'Validation') affects the final score for the indicator through a multiplier, as below:

LE1

Validation status	Score
Accepted	2/2
Partially accepted	1/2
Not accepted/not provided	0

The aggregated score for the checkboxes selected in section 1 of the indicator will be multiplied by the evidence multiplier to give the final absolute score for the indicator.

Commitments obliging the entity to take action receive more points.

LE2 Responsible investment strategy Does the entity have a sustainable investment strategy? O Yes The strategy incorporates the following approaches (multiple answers possible) Corporate engagement and shareholder action 1 Impact/community investing Integration of ESG factors Positive/best-in-class screening Negative/exclusionary screening Norms-based screening Sustainability themed investing Describe the strategy and how it is being implemented (for reporting purposes only) (maximum 250 words) The strategy is: Publicly available Provide applicable hyperlink or a separate publicly available evidence UPLOAD or URL_____ Indicate where in the evidence the relevant information can be found Not publicly available Provide applicable evidence UPLOAD or URL

Indicate where in the evidence the relevant information can be found_____

	l A l	١.
\sim	/ IN	IO

Provide additional context for the answer provided (not validated, for reporting purposes only)

1.5 points, G

LE2

This indicator is scored as a two section indicator. Section 1 covers the checklist, i.e. the elements the entity has selected, and section 2 covers the evidence provided.

Section 1: Fractional points are awarded to each strategy type and then aggregated to calculate the final fractional score. It is not necessary to select all checkboxes in order to obtain the maximum score for this indicator. The objectives are not assigned equal weights, with non-publicly available objectives scoring lower.

Section 2: 'Evidence' is mandatory for this indicator. The validation status of the evidence (also see: 'Validation') affects the final score for the indicator through a multiplier, as below:

Validation status	Score
Accepted	2/2
Partially accepted	1/2
Not accepted/not provided	0

The aggregated score for the checkboxes selected in section 1 of the indicator will be multiplied by the evidence multiplier to give the final absolute score for the indicator.

LE3 Individual responsible for ESG, climate-related, and/or DEI objectives

Does the entity have one or more persons responsible for implementing ESG, climate-related, and/or DEI objectives?

	implementing ESG, climate-related, and/or DEI objectives?
	Yes
	■ ESG
	Select the persons responsible (multiple answers possible)
	5/5 Dedicated employee for whom sustainability is the core responsibility
	Provide the details for the most senior of these employees
	Name:
	Job title:
	3/5 Employee for whom sustainability is among their responsibilities
	Provide the details for the most senior of these employees
,5	Name:

Job title:
² / ₅ External consultant/manager
Name of the main contact:
Job title:
3/5 Investment partners (co-investors/JV partners)
Name of the main contact:
Job title:
Climate-related risks and opportunities
Select the persons responsible (multiple answers possible)
Dedicated employee with core responsibility
Provide the details for the most senior of these employees:
Name:
Job title:
Employee where this is among their responsibilities
Provide the details for the most senior of these employees:
Name:
Job title:
External consultant/manager
Name:
Job title:
Investment partners (co-investors/JV partners)
Name:
Job title:
■ DEI
Select the persons responsible (multiple answers possible)
⁵ / ₅ Dedicated employee for whom DEI is the core responsibility
Provide the details for the most senior of these employees:
Name:
Job title:

	3/5	Employee for whom DEI is among their responsibilities	
		Provide the details for the most senior of these employees:	
1/5		Name:	
		Job title:	
	2/5	External consultant/manager	
		Name of the main contact:	
		Job title:	
	3/5	Investment partners (co-investors/JV partners)	
		Name of the main contact:	
		Job title:	
0	No		
	ovide ac rposes	dditional context for the answer provided (not validated, for reporting only)	
1.1 pc	oints , (:3
not Poin Sele	require nts are ecting a	tor is scored as a one section indicator consisting of a checklist of elements. Evidence is ed. awarded based on the selected elements, with some options receiving more points. all checkboxes is not required in order to score maximum points. te-related risks and opportunities" elements of this indicator are not scored and are for	
repo	orting p	purposes only.	
LE4		climate-related and/or Diversity, Equity and Inclusion (DEI) or decision maker	
		the entity have a senior decision-maker accountable for ESG, ite-related, and/or DEI issues?	
0	Yes		
	E S	G	
	Pro	ovide the details for most senior decision-maker on ESG issues	
	Na	me:	
	Jol	b title:	

The individual's most senior role is as part of:

		1 O Board of directors
4/5		1 C-suite level staff/Senior management
	1	1 O Fund/portfolio managers
		1 O Investment committee
		1 Other:
		Climate-related risks and opportunities
		Provide the details for the most senior decision-maker:
		Name:
		Job title:
		The individual's most senior role is as part of:
		O Board of directors
		C-suite level staff/Senior management
		O Fund/portfolio managers
		O Investment committee
		Other:
		■ DEI
		Provide the details for the most senior decision-maker on DEI:
		Name:
		Job title:
		The individual's most senior role is as part of:
	1	O Board of directors
1	1	C-suite level staff/Senior management
¹ / ₅	1	O Fund/portfolio managers
	1	O Investment committee
	1	Other:
	0	No
	Pro	vide additional context for the answer provided (not validated, for reporting
	nur	nosas anlyl

purposes only)

1.5 points, G

This indicator is scored as a one section indicator consisting of a checklist of elements. Evidence is not required.

Points are evenly divided between the selected elements. Any 'other' answer provided will be manually validated and must be accepted before achieving the respective fractional score. If you have multiple 'other' answers accepted, only one will be counted towards the score.

The "climate-related risks and opportunities" elements of this indicator are not scored and are for reporting purposes only.

LE5 Personnel ESG performance targets

Does the entity include ESG factors in the annual performance targets of personnel?

targets of personnel?				
Yes				
Doe	Does performance against these targets have predetermined consequences?			
0	Yes			
	Financial consequences			
	Select the personnel to whom these factors apply (multiple answers possible)			
	² / ₄ All other employees			
	3/ ₄ Asset managers			
	3/ ₄ Board of directors			
	3/ ₄ C-suite level staff/Senior management			
	² / ₄ Dedicated staff on ESG issues			
1	² / ₄ ESG managers			
	² / ₄ External managers or service providers			
	² / ₄ Fund/portfolio managers			
	² / ₄ Investment analysts			
	² / ₄ Investment committee			
	² / ₄ Investor relations			
	1/ ₄ Other:			
	Non-financial consequences			

	Select the personnel to whom these factors apply (multiple answers possible)
	² / ₄ All other employees
	3/ ₄ Asset managers
	3/ ₄ Board of directors
	3/ ₄ C-suite level staff/Senior management
	2/ ₄ Dedicated staff on ESG issues
1/2	² / ₄ ESG managers
	2/ ₄ External managers or service providers
	² / ₄ Fund/portfolio managers
	2/ ₄ Investment analysts
	2/ ₄ Investment committee
	2/ ₄ Investor relations
	1/ ₄ Other:
	Provide applicable evidence
×	UPLOAD or URL
^	Indicate where in the evidence the relevant information can be found
0	No
O No	
	e additional context for the answer provided (not validated, for reporting ses only)
	

1.5 points, G

This indicator is scored as a two section indicator. Section 1 covers the checklist, i.e. the elements the entity has selected, and section 2 covers the evidence provided.

LE₅

Section 1: Fractional points are awarded based on the type of consequence and the selected employee group(s) and then aggregated to calculate the final fractional score. It is not necessary to select all checkboxes in order to obtain the maximum score for this indicator. The employee groups are not assigned equal weights. If an 'other' answer has been provided, this will be eligible for a fractional score (depending on validation status).

Section 2: "Evidence" is mandatory for this indicator. The validation status of the evidence (also see: 'Validation') affects the final score for the indicator through a multiplier, as below:

Validation status	Score
Accepted	2/2

Partially accepted	1/2
Not accepted/not provided	0

The aggregated score for the checkboxes selected in section 1 of the indicator will be multiplied by the evidence multiplier to give the final absolute score for the indicator.

Any 'other' answer provided will be manually validated and must be accepted before achieving the respective fractional score. If you have multiple 'other' answers accepted, only one will be counted towards the score.

Policies

This aspect consists of 3 indicators (10% of the Management Component - Infrastructure Fund)

Policies 2022 Indicator

P01 Policies on environmental issues

	Does the entity have a policy or policies on environmental issues?
0	Yes
	Provide applicable evidence
	UPLOAD or URL
	Indicate where in the evidence the relevant information can be found

2/3		Does the entity have a policy to address Net Zero?
		O Yes
		Provide applicable evidence
		UPLOAD or URL
	1/3	Indicate where in the evidence the relevant information can be found
		O No
	0	No

Provide additional context for the answer provided (not validated, for reporting purposes only)

1 point, E

P01

This indicator consists of a question and an evidence upload. When selecting "Yes" evidence is mandatory, however it is not validated and is for reporting purposes only.

PO2 Policies on social issues

Does the entity have a policy or policies on social issues?

1 O Yes

Provide applicable evidence

	UPLOAD or URL	
	Indicate where in the evidence the relevant information can be found	
0	No	
	ovide additional context for the answer provided (not validated, for reporting rposes only)	
1 poir	nt , S	P02
This man	s indicator consists of a question and an evidence upload. When selecting "Yes" evidence is adatory, however it is not validated and is for reporting purposes only.	
P03	Policies on governance issues	
	Does the entity have a policy or policies on governance issues?	
1 0	Yes	
	Provide applicable evidence	
	UPLOAD or URL	
	Indicate where in the evidence the relevant information can be found	
0	No	
	ovide additional context for the answer provided (not validated, for reporting rposes only)	

1 point, G

This indicator consists of a question and an evidence upload. When selecting "Yes" evidence is mandatory, however it is not validated and is for reporting purposes only.

P03



This Aspect consists of 1 indicator (0% of the Management Component - Infrastructure Fund)

Targets 2022 Indicator

T1 Net Zero Targets

Does the entity have a GHG emissions reduction target aligned with Net Zero?

0	Yes
	Target baseline year:
	Target end year:
	Select the scope of the Net Zero target:
	Scope 1+2 (location-based)
	Scope 1+2 (market-based)
	Scope 1+2 (location-based) + Scope 3
	Scope 1+2 (market-based) + Scope 3
	Is the target aligned with a Net Zero target-setting framework?
	O Yes
	Net Zero target-setting framework:
	O No
	Is the target science-based?
	O Yes
	O No
	Is the target validated by a third party?
	O Yes
	Validated by:
	O No
	Does the Net Zero target include an interim target?

O Yes
Interim target:%
Interim target year:
O No
Is the target publicly communicated?
O Yes
Provide applicable hyperlink
URL
Indicate where in the evidence the relevant information can be found
O No
Explain the methodology used to establish the target and communicate the entity's plans/intentions to achieve it (e.g. energy efficiency, renewable energy generation and/or procurement, carbon offsets, anticipated budgets associated with decarbonizing assets, acquisition/disposition activities, etc.) (maximum 500 words)
No

New Not scored , E



Reporting

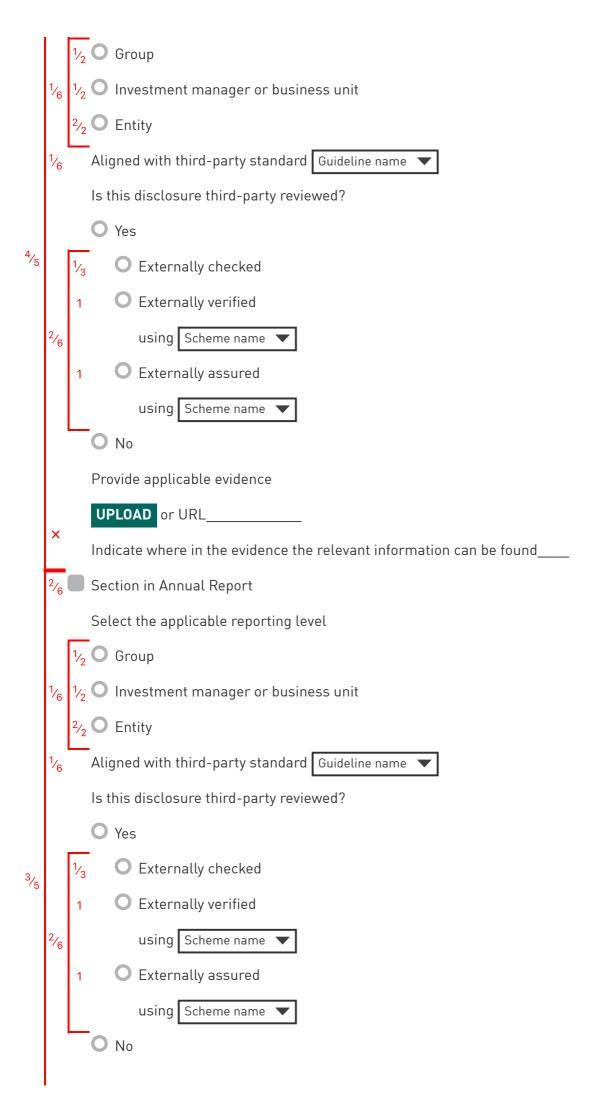
This aspect consists of 3 indicators (15% of the Management Component - Infrastructure Fund)

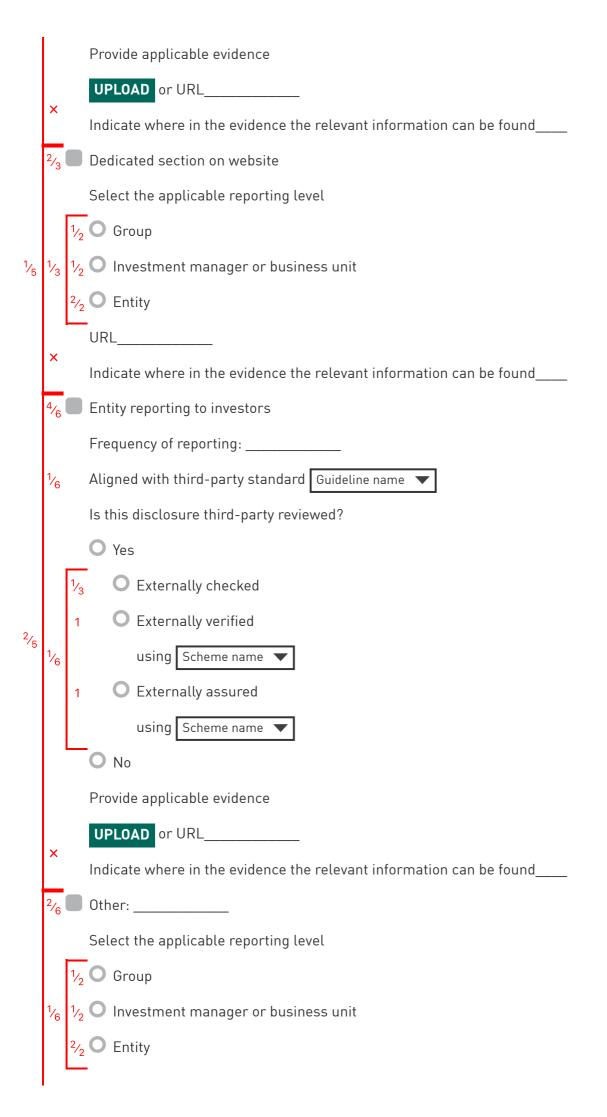
Reporting 2022 Indicator

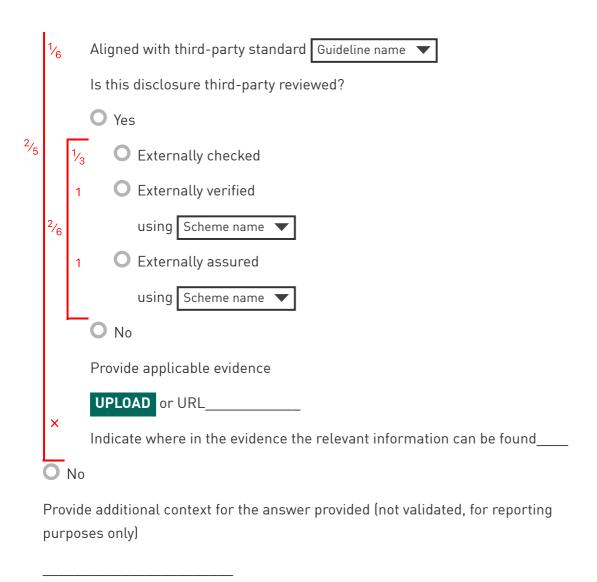
RP1 ESG Reporting

Does the entity disclose its ESG actions and/or performance?

O Yes Select all applicable options (multiple answers possible) Integrated Report* *Integrated Report must be aligned with the IIRC framework Select the applicable reporting level Group Investment manager or business unit Is this disclosure third-party reviewed? Externally checked Externally verified using | Scheme name Externally assured using | Scheme name O No Provide applicable evidence **UPLOAD** or URL_ Indicate where in the evidence the relevant information can be found_____ Stand-alone sustainability report(s) Select the applicable reporting level







3 points, G

RP1

This indicator is scored as a two section indicator. Section 1 covers the checklist, i.e. the elements the entity has selected, and section 2 covers the evidence provided.

Section 1: For section 1 of the indicator, fractional points are awarded based on reporting level, alignment, and third party review. Disclosure methods are not equally scored. It is not necessary to select all reporting methods to receive maximum points. The obtained fractional points are aggregated to calculate the indicator's final score.

If an 'other' answer is provided, this will first be manually validated (see paragraph 'Validation') and must be accepted before it will achieve the respective fractional score. If multiple 'other' answers are listed, more than one may be accepted in manual validation, but only one will be counted towards the score. Any accepted 'other' answers will be awarded fractional points.

Section 2: 'Evidence' is mandatory for this indicator. The validation status of the evidence (also see: 'Validation') affects the final score for the indicator through a multiplier, as below:

Validation status	Score
Accepted	2/2
Partially accepted	1/2
Not accepted/not provided	0

The aggregated score for the checkboxes selected in section 1 of the indicator will be multiplied by the evidence multiplier to give the final absolute score for the indicator.

RP2.1ESG incident monitoring

O Yes

Does the entity have a process to monitor and communicate ESGrelated misconduct, penalties, incidents, accidents or breaches against the codes of conduct/ethics?

		The process includes external communication of misconduct, penalties, incidents or accidents to (multiple answers possible):
	1/8	Clients/customers
	1/8	Community/public
	1/8	Contractors
	1/8	Employees
l	1/8	Investors/shareholders
	1/8	Regulators/government
	1/8	Special interest groups
	1/8	Suppliers
	1/8	Other stakeholders:
		Describe the communication process (for reporting purposes only) (maximum 250 words)
	0	No
		ovide additional context for the answer provided (not validated, for reporting poses only)

* The information in RP2.1 and RP2.2 may be used as criteria for the recognition of 2022 Sector Leaders

1.5 points, G

RP2.1

This indicator is scored as a one section indicator consisting of a checklist of elements. Evidence is not required.

Fractional points are awarded based on the selection of the elements. This indicator applies a diminishing increase in score approach, which means that the fractional score achieved for the first data point will be higher than the fractional score achieved for the second, which again will be higher than for the third, and so on. Also see the GRESB 2023 Fund Assessment Scoring Document.

Any 'other' answer provided will be manually validated and must be accepted before achieving the respective fractional score. If multiple 'other' answers are listed, more than one may be accepted in manual validation, but only one will be counted towards the score.

Diminishing Increase in Score approach: This indicator is scored based on a Diminishing Increase in Score approach, per additional checkbox selected. In the scoring document this is represented by the blue line.

NB: The information in RP2.1 and RP2.2 may be used as criteria for the recognition of 2023 Sector Leaders.

RP2.2ESG incident occurrences

Has the entity been involved in any ESG-related misconduct, penalties, incidents, accidents breaches against the codes of conduct/ethics in the reporting period?

(For	reporting purposes only)
0	Yes
	Specify the total number of cases that occurred:
	Specify the total value of fines and/or penalties incurred (must align with currency selected in RC1)
	Specify the total number of currently pending investigations:
	Provide additional context for the response, focusing on the three most serious incidents
0	 No
	vide additional context for the answer provided (not validated, for reporting poses only)

* The information in RP2.1 and RP2.2 may be used as criteria for the recognition of 2022 Sector Leaders

Not scored, G

RP2.2

This indicator is not scored and is used for reporting purposes only.

*The information in RP2.1 and RP2.2 may be used as criteria for the recognition of 2023 Sector Leaders.



Risk Management

This aspect consists of 7 indicators (39% of the Management Component - Infrastructure Fund)

Risk Management

2022 Indicator

RM1.1ESG due diligence for new acquisitions

Does the entity have a process to formally address ESG risks and/or				
opportunities in its pre-investment processes?				
O Yes				
Select elements of the pre-investment process (multiple answers possible)				
ESG risks and opportunities are identified (relating to the material issues) are identified				
1/ ₄ ESG risks are analysed				
1/4 ESG risks are evaluated and treated				
ESG risks and opportunities are considered and can impact the investment decision				
Provide applicable evidence				
UPLOAD or URL				
Indicate where in the evidence the relevant information can be found				
O No				
Provide additional context for the answer provided (not validated, for reporting purposes only)				

4.9 points, G

RM1.1

This indicator is scored as a two section indicator. Section 1 covers the checklist, i.e. the elements the entity has selected, and section 2 covers the evidence provided.

Section 1: Fractional points are awarded based on the elements of the pre-investment process selected and then aggregated to calculate the final fractional score.

Section 2: "Evidence" is mandatory for this indicator. The validation status of the evidence (also see: 'Validation') affects the final score for the indicator through a multiplier, as below:

Validation status	Score
Accepted	2/2

Partially accepted	1/2
Not accepted/not provided	0

The aggregated score for the checkboxes selected in section 1 of the indicator will be multiplied by the evidence multiplier to give the final absolute score for the indicator.

Any 'other' answer provided will be manually validated and must be accepted before achieving the respective fractional score. If you have multiple 'other' answers accepted, only one will be counted towards the score.

RM1.2ESG risks and opportunities in investment monitoring processes/asset management

Does the entity formally address ESG risks and/or opportunities in its investment monitoring processes/asset management?

O Yes

Elements of the investment process including ESG factors:

- Describe how and which ESG risks and/or opportunities are treated or mitigated, and which tools are used: (maximum 250 words)
- Regular review of ESG risks and/or opportunities

Describe how and which ESG risks and/or opportunities are regularly reviewed, and which tools are used: (maximum 250 words)

Externally report or communicate ESG risks and/or opportunities

Describe how and which ESG risks and/or opportunities are reported or communicated externally, and which tools are used: (maximum 250 words)

Who are the risks and/or opportunities communicated to:

1/3 Community/public
 1/3 Investors
 1/3 Regulators/government

¹⁄₃ ■ Special interest groups

Provide additional (context for th	e answer	provided	(not valid	dated,	for re	porting
purposes only)							

RM1.2

4.9 points, G

This indicator is scored as a two section indicator consisting of a checklist of elements and open text boxes. Evidence is not required.

Section 1 The first section of this indicator is split into three subsections. Fractional points are awarded based on:

- The number of checkboxes (elements of process) selected.
- The open text box response and compliance described in the "validation" section above.
- The number of stakeholder groups selected.

Section 2: Completing the open text boxes is mandatory for this indicator. The validation status of these affects the final score for the indicator through a multiplier, as below:

Validation status	Score
Accepted	2/2
Partially accepted	1/2
Not accepted/not provided	0

Diminishing Increase in Score approach: As indicated by the blue line, the stakeholder group elements of this indicator are scored based on a Diminishing Increase in Score approach, per additional checkbox selected.

RM2 Resilience of strategy to climate-related risks

Does the entity's strategy incorporate resilience to climate-related risks?

Yes
Describe the resilience of the organization's strategy.
Does the process of evaluating the resilience of the entity's strategy involve the use of scenario analysis?
O Yes
Select the scenarios that are used (multiple answers possible)
Transition scenarios
■ IEA SDS
■ IEA B2DS
IEA NZE2050
■ IPR FPS
NGFS Current Policies
NGFS Nationally determined contributions
■ NGFS Immediate 2C scenario with CDR
NGFS Immediate 2C scenario with limited CDR
NGFS Immediate 1.5C scenario with CDR
■ NGFS Delayed 2C scenario with limited CDR
■ NGFS Delayed 2C scenario with CDR
NGFS Immediate 1.5C scenario with limited CDR
SBTi
■ TPI
Other:
Physical scenarios

RCP2.6	
RCP4.5	
RCP6.0	
RCP8.5	
Other:	
O No	
O No	
Provide additional context for the answer provided (not validated, for reporting purposes only)	
Not scored , G	New
This indicator is not scored and used for reporting purposes only.	
RM3.1Transition risk identification	
risks that could have a material financial impact on the entity? 1 • Yes	
Select the elements covered in the risk identification process (multiple answers possible)	
Policy and legal	
Has the process identified any risks in this area?	
O Yes	
Select the risk(s) to which the entity is exposed (multiple answers possible)	
Increasing price of GHG emissions	
Enhancing emissions-reporting obligations	
Mandates on and regulation of existing products and services	
Exposure to litigation	
Other:	
O No	
Technology	

Has the process identified any risks in this area?				
O Yes				
Select the risk(s) to which the entity is exposed (multiple answers possible)				
Substitution of existing products and services with lower emissions options				
Unsuccessful investment in new technologies				
Costs to transition to lower emissions technology				
Other:				
O No				
Market				
Has the process identified any risks in this area?				
O Yes				
Select the risk(s) to which the entity is exposed (multiple answers possible)				
Changing customer behavior				
Uncertainty in market signals				
Increased cost of raw materials				
Other:				
O No				
Reputation				
Has the process identified any risks in this area?				
O Yes				
Select the risk(s) to which the entity is exposed (multiple answers possible)				
Shifts in consumer preferences				
Stigmatization of sector				
Increased stakeholder concern or negative stakeholder feedback				
Other:				
O No				

Provide applicable evidence

UP	LOAD or URL
Indi	cate where in the evidence the relevant information can be found
Des	cribe the entity's processes for prioritizing transition risks.
O No	
Provide purpos	additional context for the answer provided (not validated, for reporting es only)
0.5 points	, G
_	for this indicator is based on the existence of a systematic process for identifying transition s not necessary to select all options to achieve the maximum score.
RM3.2Tra	ansition risk impact assessment
fina	es the entity have a systematic process to assess the material ancial impact of transition risks on the business and/or financial nnings of the entity?
1 O Yes	
	ect the elements covered in the impact assessment process (multiple answers sible)
	Policy and legal
	Has the process concluded that there were any material impacts to the entity in this area?
	O Yes
	Indicate which impacts are deemed material to the entity (multiple answers possible)
	Increased operating costs
	Write-offs, asset impairment and early retirement of existing assets due to policy changes
	Increased costs and/or reduced demand for products and services resulting from fines and judgments
	Other:
	O No

RM3.1

	Technology						
	Has the process concluded that there were any material impacts to the entity in this area?						
Yes Indicate which impacts are deemed material to the entity (multiple and possible)							
							Write-offs and early retirement of existing assets
		Reduced demand for products and services					
		Research and development (R&D) expenditures in new and alternative technologies					
		Capital investments in technology development					
		Costs to adopt/deploy new practices and processes					
		Other:					
	O N	0					
	Mark	et					
	Has t this a	he process concluded that there were any material impacts to the entity in rea?					
	O Ye	es					
		dicate which impacts are deemed material to the entity (multiple answers ossible)					
		Reduced demand for goods and services due to shift in consumer preferences					
		Increased production costs due to changing input prices and output requirements					
		Abrupt and unexpected shifts in energy costs					
		Change in revenue mix and sources, resulting in decreased revenues					
		Re-pricing of assets					
		Other:					
	O N	0					
	Repu	tation					
Has the process concluded that there were any material impacts to the enti							

Has the process concluded that there were any material impacts to the entity in this area?

	O Yes	
	Indicate which impacts are deemed material to the entity (multiple answers possible)	
	Reduced revenue from decreased demand for goods/services	
	Reduced revenue from decreased production capacity	
	Reduced revenue from negative impacts on workforce management and planning	
	Reduction in capital availability	
	Other:	
	O No	
F	Provide applicable evidence	
	UPLOAD or URL	
1	ndicate where in the evidence the relevant information can be found	
	Describe how the entity's processes for identifying, assessing, and managing ransition risks are integrated into its overall risk management.	
0 1	No	
	ide additional context for the answer provided (not validated, for reporting oses only)	
0.5 poi		13.2
	ng for this indicator is based on the existence of a systematic process for assessing the impansition risks. It is not necessary to select all options to achieve the maximum score.	ıct
RM3.3	Physical Risk Identification	
	Does the entity have a systematic process for identifying physical risks that could have a material financial impact on the entity?	
1 O Y	res	
	select the elements covered in the risk identification process (multiple answers	

Acute hazards

на	s the process identified any acute hazards to which the entity is exposed?
0	Yes
	Indicate to what factor(s) the entity is exposed (multiple answers possible)
	Extratropical storm
	Flash flood
	■ Hail
	River flood
	Storm surge
	Tropical cyclone
	Other:
0	No
Ch	ronic stressors
На	s the process identified any chronic stressors to which the entity is exposed
0	Yes
	Indicate to what factor(s) the entity is exposed (multiple answers possible)
	Drought stress
	Fire weather stress
	Heat stress
	Precipitation stress
	Rising mean temperatures
	Rising sea levels
	Other:
0	No
Provid	e applicable evidence
UPL0	AD or URL
Indica	te where in the evidence the relevant information can be found

Provide additional context for	the answer	provided	(not validated,	for rep	porting
ourposes only)					

RM3.3

0.5 points, G

Scoring for this indicator is based on the existence of a systematic process for identifying physical risks. It is not necessary to select all options to achieve the maximum score.

RM3.4Physical risk impact assessment

		_	
			es the entity have a systematic process for the assessment of aterial financial impact from physical climate risks on the
			siness and/or financial plannings of the entity?
1 ()	Yes	
			ect the elements covered in the impact assessment process (multiple answers ssible)
			Direct impacts
			Has the process concluded that there are material impacts to the entity?
			O Yes
			Indicate which impacts are deemed material to the entity (multiple answers possible)
			Increased capital costs
			Other:
			O No
			Indirect impacts
			Has the process concluded that there are material impacts to the entity?
			O Yes
			Indicate which impacts are deemed material to the entity (multiple answers possible)
			Increased insurance premiums and potential for reduced availability of insurance on assets in "high-risk" locations
			Increased operating costs
			Reduced revenue and higher costs from negative impacts on workforce
			Reduced revenue from decreased production capacity

Reduced revenues from lower sales/output	
Write-offs and early retirement of existing assets	
Other:	
O No	
Provide applicable evidence	
UPLOAD or URL	
Indicate where in the evidence the relevant information can be found	
Describe how the entity's processes for identifying, assessing, and managing physical risks are integrated into its overall risk management.	
 ○ No	
Provide additional context for the answer provided (not validated, for reporting purposes only)	
	RM3.4

0.5 points, G

Scoring for this indicator is based on the existence of a systematic process for assessing the impact of physical climate risks. It is not necessary to select all options to achieve the maximum score.



Stakeholder Engagement

This aspect consists of 4 indicators (13% of the Management Component - Infrastructure Fund)

Stakeholder Engagement

2022 Indicator

?

SE1 Employee engagement program

	Does the entity have an employee engagement program
0	Yes
	Select all applicable options (multiple answers possible)
1/2	Development of action plan
1/2	Feedback sessions with Senior Management Team
1/2	Feedback sessions with separate teams/departments
1/2	Focus groups
1/2	Implementation
1/2	Planning and preparation for engagement
1/2	Program review and evaluation
1/2	Training
1/2	Other:
0	No

Provide additional context for the answer provided (not validated, for reporting

SE1

1 point, S

purposes only)

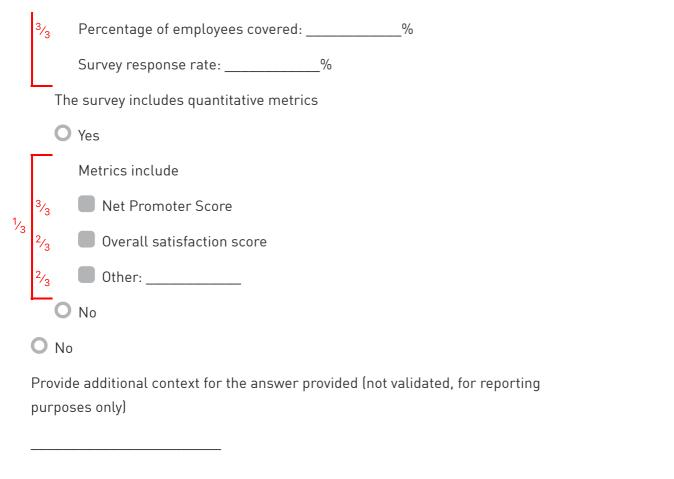
This indicator is scored as a one section indicator consisting of a checklist of elements. Evidence is not required.

Fractional points are awarded based on the selection of the elements. Points are evenly divided between the selected elements. Not all checkboxes need to be selected to score maximum points.

Any 'other' answer provided will be manually validated and must be accepted before achieving the respective fractional score. If multiple 'other' answers are listed, more than one may be accepted in manual validation, but only one will be counted towards the score.

SE2 Employee training

I	Does the entity provide training and development for employees?
0	⁄es
1/2	Percentage of employees who received professional training in the reporting year
1/2	Percentage of employees who received ESG-related training in the reporting year
I	ESG-related training focuses on the following elements (multiple answers possible)
	Environmental issues
	Social issues
	Governance issues
0	No
	vide additional context for the answer provided (not validated, for reporting poses only)
1 point	SE2
not re Point perce	indicator is scored as a one section indicator consisting of a checklist of elements. Evidence is equired. Is are awarded based on (1) the type of training i.e 'professional' vs 'ESG-related' and (2) entage of employees who received training. The training topics are not scored and are used for thing purposes only.
SE3	Employee satisfaction monitoring
	Has the entity undertaken an employee satisfaction survey during the last three years?
0	/es
-	The survey is undertaken (multiple answers possible)
	Internally
2/3	Percentage of employees covered:%
	Survey response rate:%
2/3	By an independent third party



1 point, S

This indicator is scored as a one section indicator consisting of a checklist of elements. Evidence is not required.

SE3

Points are awarded based on (1) selected answer options, (2) percentage of employees covered and (3) the survey's quantitative metrics. The survey response rate is not scored.

It is not necessary to select all answer options in order to obtain the maximum score for this indicator.

SE4 Inclusion & diversity

Does the entity report on inclusion and diversity?

Yes

Diversity of the entity's governance bodies

Select all diversity metrics (multiple answers possible)

Age group distribution

Board tenure

Gender pay gap

1/2

Gender ratio

Percentage of employees that identify as:

Women:%
Men:%
International background
Racial diversity
Socioeconomic background
Diversity of the organization's employees
Select all diversity metrics (multiple answers possible)
Age group distribution
Percentage of employees that are:
Under 30 years old:%
Between 30 and 50 years old:%
Over 50 years old:%
Gender pay gap
$\frac{1}{2}$ Gender ratio
Percentage of employees that identify as:
Women:%
Men:%
International background
Racial diversity
Socioeconomic background
O No
Provide additional context for the answer provided (not validated, for reporting purposes only)

1 point, S

SE4

This indicator is scored as a one section indicator consisting of a checklist of elements. Evidence is not required.

Points are awarded for reporting on the gender ratio metrics for both 'governance bodies' and/or 'employees'.

Text missing!